#### **INVESTMENT ADVENTURES IN EMERGING MARKETS**

**ASIA** 

# The Impact of US Policy on Emerging Markets: Three Investor Misconceptions

January 30, 2019



Chetan Sehgal, CFA Senior Managing Director, Director of Portfolio Management, Franklin Templeton Emerging Markets Equity

As investors continue to grapple with market jitters brought on by months of US-China trade tensions and other market uncertainties, Franklin Templeton Emerging Markets Equity's Chetan Sehgal explains why the recent volatility could present opportunities in the medium to long term. He also considers some investor misconceptions about emerging markets and the positive factors that many are missing in part three of this series, "The Impact of US Policy on Emerging Markets."

The fallout from the US-China trade war and other uncertainties continue to weigh on investor sentiment for emerging markets. But we don't think the trade spat or some other issues, which we perceive to be short term in nature, should cloud investors' long-term view of the asset class.

Here are three considerations we think investors are missing when it comes to emerging markets:

## 1. Crisis level valuations aren't reflecting continued underlying resilience in emerging markets.

Geopolitical tensions between the United States and China have contributed to a decline in emerging-market stocks, driving valuations to near-crisis levels. However, for us that brings attractive potential opportunities, as we don't see most emerging market economies in crisis situations. We think the pullback we've seen in emerging-market equities in recent months presents some attractive medium- to long-term opportunities.

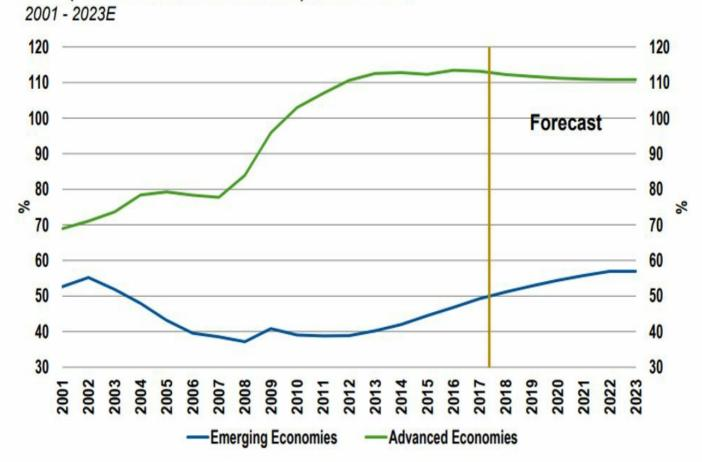
While economic growth overall was perhaps not as strong as had been expected at the start of the year, in 2018 emerging markets still outpaced developed markets. This trend is expected to continue in 2019, with the International Monetary Fund (IMF) forecasting 2019 gross domestic product (GDP) growth in emerging markets at 4.5% versus 2% in developed markets.<sup>2</sup>

In addition, many investors often overlook the fact that emerging-markets debt-to-GDP levels are relatively low when compared with developed countries (see chart below).

## Low Debt-to-GDP Ratios in Emerging Vs. Advanced G20 Economies



#### Debt (General Government Gross) to GDP Ratio\*



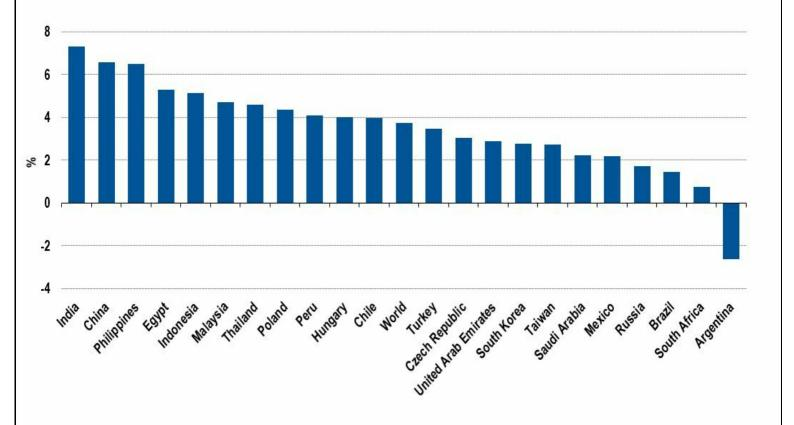
Sources: FactSet and International Monetary Fund. There is no assurance that any projection, estimate or forecast will be realized. Important data provider notices and terms available at <a href="www.franklintempleton.com">www.franklintempleton.com</a>. Emerging economies classified by the International Monetary Fund.

\*Weighted average based on purchasing power parity (PPP) gross domestic product (GDP) weights.

We believe this solid growth outlook and the other positive fundamental factors we see in emerging markets indicate equities have the potential to rebound should some of the recent market uncertainly subside.

## Estimated 2018 Gross Domestic Product (GDP) Growth: Emerging Markets Compared to Developed Markets





Sources: FactSet, International Monetary Fund, October 2018. There is no assurance that any projection, estimate or forecast will be realized. Important data provider notices and terms available at <a href="https://www.franklintempletondatasources.com">www.franklintempletondatasources.com</a>.

#### 2. The corporate environment looks supportive.

Despite weaker currencies in emerging markets, corporate earnings growth in US dollar terms was positive in 2018 and looks sustainable to us, so we think cheaper valuations could attract long-term, value-oriented investors toward companies that are currently trading at a discount.

Against this brighter backdrop, we've seen an improvement in corporate governance, with better transparency between company's stakeholders and decision makers. We think this creates a supportive environment for shareholders, whether that's in technology companies or niche small-capitalization consumer businesses in emerging markets.

## Valuations: MSCI Emerging Market Index Vs. S&P 500 Index



January 31, 2008-September 30, 2018



Source: Bloomberg, as of September 30, 2018. Past performance is not an indicator or a guarantee of future performance. There is no assurance that any projection, estimate or forecast will be realized. Important data provider notices and terms available at <a href="https://www.franklintempletondatasources.com">www.franklintempletondatasources.com</a>. For illustrative purposes only and not reflective of any Franklin Templeton fund.

The price-to-earnings (PE) ratio is the share price of a stock, divided by its per-share earnings over the past year.

The price-to-book (PB) ratio is the price per share divided by its book value i.e. its net worth, per share.

#### 3. Consumerism and technology are the engine of emerging-market growth.

While we saw some headwinds for emerging markets last year, in our view, they obscured the bigger picture—some emerging-market companies are now world leaders in the areas of financials, technology and in the production of many consumer goods.

In fact, patent applications in emerging markets have overtaken that of Japan and the United States and show no sign of abating. We think this reflects the growing innovations we've seen coming out of emerging-market companies—from mobile payment and lending systems to driverless cars and health care services. Emerging markets in many cases have been able to adopt new technologies at a fast rate because there are no legacy systems that need to be replaced or integrated first.

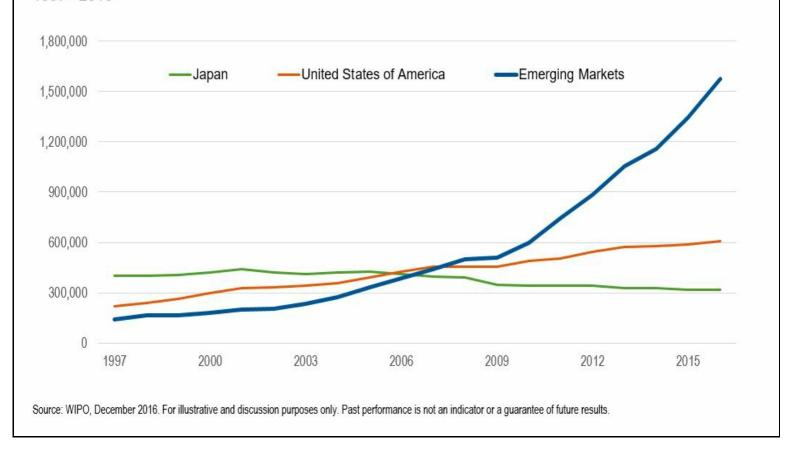
## **Emerging Markets: Intellectual Property**



### **Huge Acceleration in Innovation**

#### **Patent Applications**

1997-2016



We are confident technology will remain a primary driver in emerging markets, whether manifested through world-leading semiconductor manufacturing, e-commerce or other areas. Despite some recent corrections we've seen in some technology-orientated emerging-market companies, we still believe many of them have sustainable earnings potential.

Consumerism in emerging markets should help drive growth in many regions. Growing middle-class populations and increasing affluence—the premiumization of the market—continues to spur demand for high-end products available in emerging markets. In our view, companies with superior products should see sustainable growth in the years to come.

CFA® and Chartered Financial Analyst® are trademarks owned by CFA Institute.

The comments, opinions and analyses expressed herein are solely the views of the author(s), are for informational purposes only and should not be considered individual investment advice or recommendations to invest in any security or to adopt any investment strategy. Because market and economic conditions are subject to rapid change, comments, opinions and analyses are rendered as of the date of the posting and may change without notice. The material is not intended as a complete analysis of every material fact regarding any country, region, market, industry, investment or strategy.

Data from third-party sources may have been used in the preparation of this material and Franklin Templeton Investments ("FTI") has not independently verified, validated or audited such data. FTI accepts no liability whatsoever for any loss arising from use of this information, and reliance upon the comments, opinions and analyses in the material is at the sole discretion of the user. Products, services and information may not be available in all jurisdictions and are offered by FTI affiliates and/or their distributors as local laws and regulations permit. Please consult your own professional adviser for further information on availability of products and services in your jurisdiction.

#### **Important Legal Information**

All investments involve risks, including the possible loss of principal. Investments in foreign securities involve special risks including currency fluctuations, economic instability and political developments. Investments in emerging markets, of which frontier markets are a subset, involve heightened risks related to the same factors, in addition to those associated with these markets' smaller size, lesser liquidity and lack of established legal, political, business and social frameworks to support securities markets. Because these frameworks are typically even less developed in frontier markets, as well as various factors including the increased potential for extreme price volatility, illiquidity, trade barriers and exchange controls, the risks associated with emerging markets are magnified in frontier markets. Stock prices fluctuate, sometimes rapidly and dramatically, due to factors affecting individual companies, particular industries or sectors, or general market conditions.

<sup>1.</sup> Based on the MSCI Emerging-Markets Index, which was up 37.28% in 2017 and 11.19% in 2016, and the MSCI World Index, which was up 23.97% in 2017 and 7.86% in 2016. The MSCI Emerging-Markets Index captures large-and mid-cap representation across 24 emerging-markets countries; the MSCI World Index captures large- and mid-cap representation across 23 developed-markets countries. Indexes are unmanaged and one cannot directly invest in them. They do not include fees, expenses or sales charges.

<sup>&</sup>lt;u>2.</u> International Monetary Fund, January 2019. There is no assurance that any estimate, forecast or projection will be realized.